Specification Data

Basic Pump

Sec. 55 PAGE 2110C OCTOBER 2017

Self Priming Centrifugal Pump



Model T4A60S-B

Size 4" x 4"



SERI≋S

PUMP SPECIFICATIONS

Size: 4" x 4" (101 mm x 101 mm) NPT - Female. Casing: Gray Iron 30. Maximum Óperating Pressure 86 psi (593 kPa).* Semi-Open Type, Two Vane Impeller: Ductile Iron 65-45-12. Handles 3" (76,2 mm) Diameter Spherical Solids. Impeller Shaft: Alloy Steel 4150. Shaft Sleeve: Alloy Steel 4130. Replaceable Wear Plate: Carbon Steel ASTM A36. Removable Adjustable Cover Plate: Gray Iron 30; 41 lbs. (18 kg). Flap Valve: Neoprene ^w/Nylon and Steel Reinforcing. Seal Plate: Gray Iron 30. Bearing Housing: Gray Iron 30. Radial Bearing: Open Single Row Ball. Thrust Bearing: Open Double Row Ball. Bearing and Seal Cavity Lubrication: SAE 30 Non-Detergent Oil. Flanges: Gray Iron 30. Gaskets: Buna-N, ^{w/}Compressed Synthetic Fibers, Vegetable Fiber, PTFE, Cork, and Rubber. O-Rings: Buna-N. Hardware: Standard Plated Steel. **Brass Pressure Relief Valve.** Bearing and Seal Cavity Oil Level Sight Gauges.

Optional Equipment: Metal Bellows Seal. Automatic Air Release Valve. G-R Hard Iron Impeller, Seal Plate, and Wear Plate. 120V/240V Casing Heater. High Pump Temperature Shutdown Kit. GR Hard Iron Casing. Gray Iron 30 Suction and Discharge Spool Flanges: 4" ASA (Specify Model T4A60S-B /F). 100 mm DIN 2527 (PN 16) (Specify Model T4A60S-B /FM).

*Consult Factory for Applications Exceeding Maximum

Pressure and/or Temperature Indicated.

m-m-

DISCHARGE

FLANGE

FLANGE

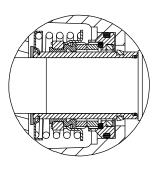
COVER

PLATE

₩<u></u>

WEAR PLATE

Shown with Optional Suction & Discharge Spool Flanges (Available in ASA or DIN Standard Sizes).



SEAL DETAIL

Cartridge Type, Mechanical, Oil-Lubricated, Double Floating, Self-Aligning. Silicon Carbide Rotating and Stationary Faces. Stainless Steel 316 Stationary Seat. Fluorocarbon Elastomers (DuPont Viton[®] or Equivalent). Stainless Steel 18-8 Cage and Spring. Maximum Temperature of Liquid Pumped, 160°F (71°C).*



CASING

SEAL PLATE

BALL BEARINGS

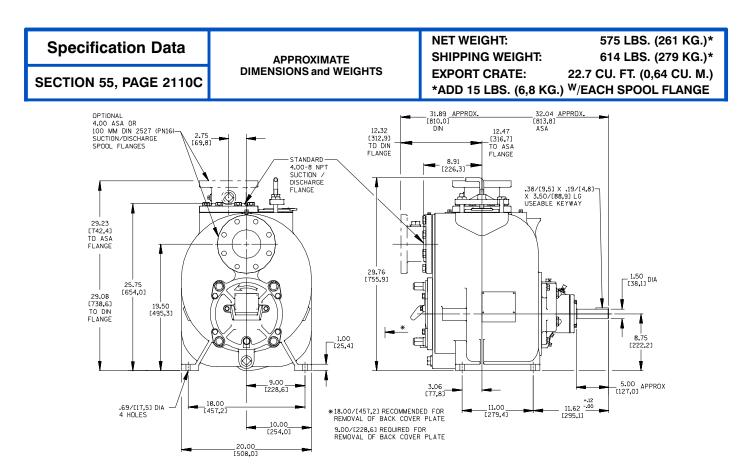
IMPELLER

SHAFT

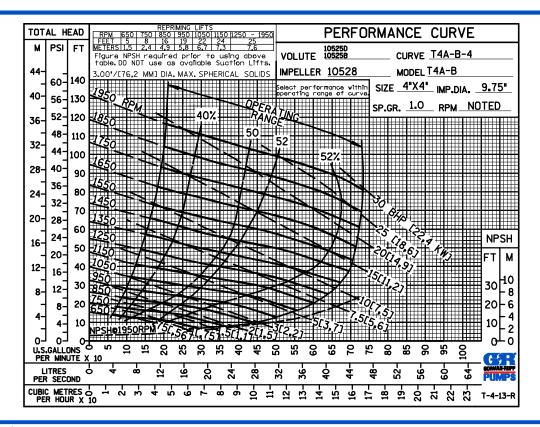
LIP SEALS

SEAL ASSEMBLY

© Copyright Gorman-Rupp Pumps 2017



NOTE: OPTIONAL ASA OR DIN STANDARD SUCITON & DISCHARGE SPOOL FLANGES AVAILABLE.





GORMAN-RUPP PUMPS

www.grpumps.com

Specifications Subject to Change Without Notice

